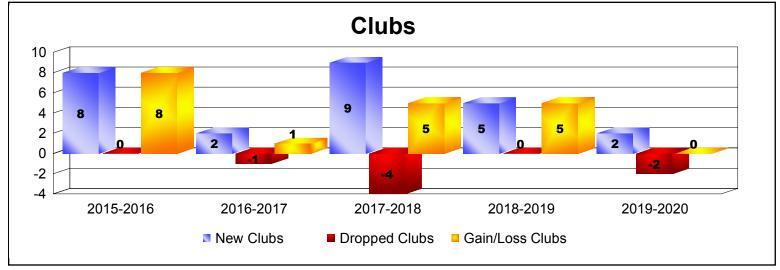
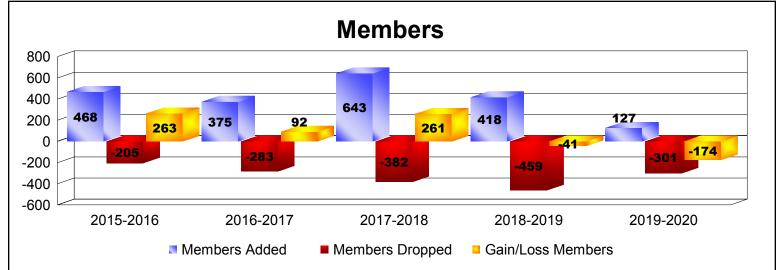
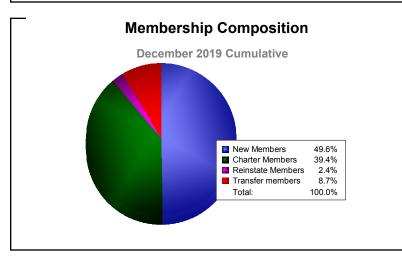
District H 2

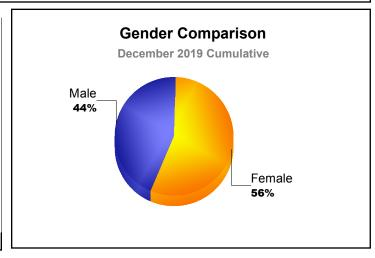
As of December 2019 Cumulative

Year	New Clubs	Dropped Clubs	Gain/ Loss Clubs	New Members	Charter Members	Reinstate Members	Transfer Members	Total Member Added	Total Members Dropped	Gain/ Loss Members
2015-2016	8	0	8	242	209	17	0	468	-205	263
2016-2017	2	-1	1	312	42	11	10	375	-283	92
2017-2018	9	-4	5	392	233	15	3	643	-382	261
2018-2019	5	0	5	268	133	13	4	418	-459	-41
2019-2020	2	-2	0	63	50	3	11	127	-301	-174
Average	5	-1	4	255	133	12	6	406	-326	80









MBR0065 Page 1 of 1 1/6/2020 4:35:52AM